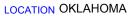


**GMT:** HAL GRIFFIN

## MONTHLY MEMBERSHIP PROGRESS REPORT

## District 3 A

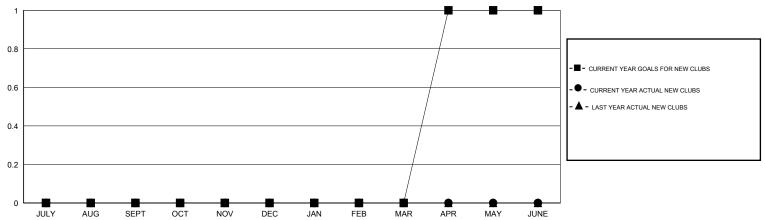
Results as of: 11/30/2014



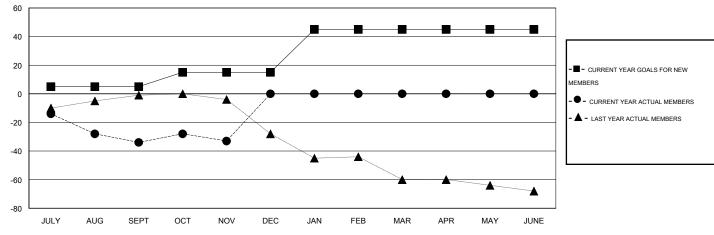
GMT CA 1

Clubs					Members				
RESULTS FOR 2014-2015					RESULTS FOR 2014-2015				
QUARTER	NEW CLUB GOAL	NEW CLUBS	DROPPED CLUBS	NET GAIN/LOSS	QUARTER	NEW MEMBER GOAL	CHARTER AND NEW MEMBERS ADDED	DROPPED MEMBERS	NET GAIN/LOSS
JULY/AUG/SEPT	0	0	1	-1	JULY/AUG/SEPT	5	19	53	-34
OCT/NOV/DEC	0	0	0	0	OCT/NOV/DEC	10	15	14	1
JAN/FEB/MAR	0	0	0	0	JAN/FEB/MAR	30	0	0	0
APR/MAY/JUNE	1	0	0	0	APR/MAY/JUNE	0	0	0	0

## GOALS AND ACTUAL NEW CLUBS CUMULATIVE







DROPPED CLUBS: 1  DROPPED MEMBERS		13 CLUBS OF 35 ADDED 1 OR MORE NEW MEMBERS	GENDER DISTRIBUTION  MALE 713 (78.61%)  FEMALE 194 (21.39%)		
DECEASED  CLUB CANCELLED  OTHER	6 13 48	CLICK HERE FOR HEALTH ASSESSMENT DATA	FAMILY UNIT MEMBERS HEAD OF HOUSEHOLD	146 70	
TOTAL	67		NON-HEAD OF HOUSEHOLD	76	